2015 Human Services Survey

Background Information









"Human services are organized efforts to advance human wellbeing. Supportive services and meaningful opportunities are provided to meet needs in times of crisis, prevent risk behaviors, promote economic security and self-sufficiency, provide meaningful opportunities for personal and community growth, and promote social equity."

City of Tempe Human Social Services Audit December 2013





With the creation of the new Human Services Department the City is developing a more centralized structure for delivery of services.

Human Services are delivered through collaboration with all City Departments, Tempe Community Council and Tempe Community Action Agency.

current programming





Domestic Youth Working Poor **Homeless** Violence Food Food Afterschool Food bank programs Shelter Shelter Workforce Injury prevention development Case management Case management Foster Care & Information & Workforce Workforce adoption referral development development Drug & alcohol Legal advocacy Family Family prevention Utility/rental empowerment empowerment Build resiliency assistance Family services · Community land retaining Stability Stability relationship Adaptive trust management management w/vouth and Community garden Transitional Transitional incarcerated housing housing parent Counseling Mentoring housing Assault kits Child care for teen Resource centers CARE7 parents Mavor's Substance abuse **DV** Intervention Resource centers treatment Program Emergency shelter (offenders) for child abuse victims All Stars peer Leaders Counseling Experience Corp Kid Zone · Mayor's Youth

- · Family services

- Emergency
- •
- Local night lodging
- Showers

- Advisory Commission
- MIP program
- Diversion program

Senior & **Disability**

- Benefits assistance
- In-home services
- Transportation for disabled
- Caregiver training/respite
- Restorative therapy & day care
- recreation
- Buddy bowling
- life skills enrichment
- Special Olympics
- Commission on Disability Concerns
- Making Music, Making Memories

Housing

- Section 8
- Emergency home rehab
- Assisted mortgage program
- Family selfsufficiency
- Fair housing education and outreach
- Land acquisition for affordable housing

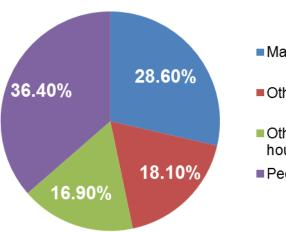
demographics



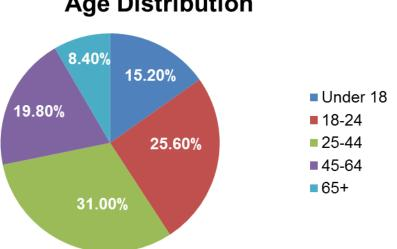


Tempe Population: 168,228

Types of Households



- Married couple familie
- Other families
- Other nonfamily households
- People living alone



Age Distribution





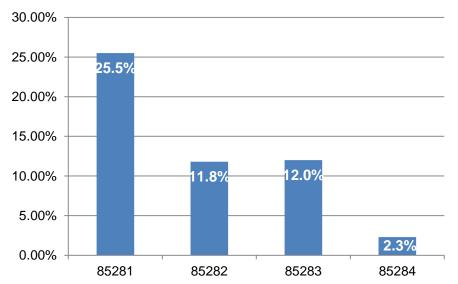
Income	85281	85282	85283	85284
Less than \$10,000	18.40%	9.30%	7.20%	1.40%
\$10,000 - \$14,999	8.50%	5.10%	4.40%	1.40%
\$15,000 - \$24,999	14.30%	10.40%	9.30%	1.50%
\$25,000 - \$34,999	13.20%	10.90%	11.10%	3.40%
\$35,000 - \$49,999	16.60%	13.90%	14.90%	6.80%
\$50,000 - \$74,999	14.40%	20.60%	20.30%	10.40%
\$75,000 - \$99,999	7.00%	12.40%	12.90%	14.10%
\$100,000 - \$149,999	5.70%	11.40%	13.30%	27.20%
\$150,000 - \$199,999	1.20%	3.70%	4.10%	17.10%
\$200,000 +	0.60%	2.30%	2.50%	16.70%

poverty by zip





Person/s in Household	Poverty Guideline
1	\$11,670
2	15,730
3	19,790
4	23,850
5	27,910
6	31,970









- January Street Count '14: 1,053 total unsheltered in Maricopa County
- January Street Count '13: 83 total unsheltered in Tempe
- Total number of scattered sites providing transitional housing: 10 units (Homeward Bound & Save the Family)
- CARE 7:
 200 calls where homelessness was primary issue ('14)
- IHELP: avg. 40 clients a night for approx. 12,821 beds nights (13/14)
- Tumbleweed: 669 unduplicated clients (13/14)





Nursery school and kindergarten:	2,522
Elementary & high school:	19,820
College or graduate school:	40,459

- **Poverty:** 22.9% of those under age 18 under poverty level (ACS 2013)
- Homeless students: Tempe Union High School District (TUHSD)

-2013-14:	161
-2012-13:	208
-2011-12:	194
-2010-11:	230
-2009-10:	230

domestic violence stats





- **Nationwide**: \$11,035 spent every minute of every day in medical expenses and lost productivity due to DV
- Arizona:

every 5 minutes a law enforcement officer responds to a D.V. call ranks 4th in country for rate of female domestic homicide every 5 days there is DV related death

- County 8,441 individuals served (49% were children)
- 7 DV programs serving Tempe:

218 Tempe clients served233 DV motel voucher requests164 DV shelter requests

Sources:

AZDES Domestic Violence Shelter Fund Report, SFY 2014, MAG, Dept. of Justice, Violence Policy Center 2-1-1



• Poverty:

32.2% of households headed by females live below poverty line 19.1% of families with children live below the poverty line

• 7 working poor programs serving Tempe (funded by AR):

141,594 Tempe clients served622 clients turned away (Tempe)590 clients on waiting list (Tempe)

• 2-1-1 Tempe Calls: (July 1, 2013 – June 30, 2014)

512 rent assistance calls285 electric service payments assistance



- Age: 13% Tempeans over age 60 (ACS 2013)
- During the decade 2000-2010, the percentage of Tempe residents over the age of 60 expanded from **9.2% to 12.5%**
- Living alone: **2,587** women and **1,017** men age 65 and older living alone -close to half **(1,209)** of these women reside in zip code 85282
- Grandparents: 638 grandparents living with their grandchildren
- Disabled: **33%** of individuals over 65 years old have reported disability status
- Employment: **30%** of Tempe residents over age 65 work outside the home, with the largest percentage still working residing in zip code 85284, at **41.9%**

disability stats





• County:

7.2% (est.) of residents have reported disability status

• Tempe:

8% of Tempeans have reported disability status33% of Tempeans over 65 years have reported disability status

• 2 programs serving those with disabilities in Tempe (funded by AR): Foundation for Senior Living and The Centers for Habilitation

Census 2010







34 E. 7TH STREET · TEMPE, AZ · 85281 480.858.2300 · www.tempecommunitycouncil.org



Sign-up for our e-newsletters on online: www.tempecommunitycouncil.org